# Kitchen Dosing and Cleaning Systems







### Our complete products range for your kitchen

### 1. Glasswashers

#### 6 DETERGENT

4PR

[Peristaltic dosing pumps]

4invikta D

[Solenoid dosing pumps]

6 RINSE AID

4PR

[Peristaltic dosing pumps]

4invikta R

[Solenoid dosing pumps]

### 2. Hood type dishwashers

### 6 DETERGENT

4PR

[Peristaltic dosing pumps]

4**PA** 

[Peristaltic dosing pumps]

4PRT

[Peristaltic dosing pumps]

4 Twindose 10

[Dosing systems]

4Twindose 20

[Dosing systems] 4Twindose 35

[Dosing systems]

4Twindose 40 [Dosing systems]

4invikta D

[Solenoid dosing pumps]

#### 6 RINSE AID

4PR

[Peristaltic dosing pumps]

4**PM** 

[Peristaltic dosing pumps]

4 Twindose 10

[Dosing systems]

4Twindose 20

[Dosing systems] 4Twindose 35

[Dosing systems]

4Twindose 40

[Dosing systems]

4invikta R [Solenoid dosing pumps]

### 3. Conveyor dishwashers

#### 6 DETERGENT

4 Twindose 10 [Dosing systems]

4Twindose 20 [Dosing systems]

4Twindose 35 [Dosing systems]

4Twindose 40 [Dosing systems]

4Twindose 40 Plus

[Dosing systems]

4Twindose Powder

[Dosing systems]

4invikta D

[Solenoid dosing pumps]

4 tekna EVO [Solenoid dosing pumps]

6 RINSE AID

4Twindose 10 [Dosing systems]

4Twindose 20 [Dosing systems]

4Twindose 35 [Dosing systems]

4Twindose 40 [Dosing systems]

4Twindose 40 Plus

[Dosing systems]

4Twindose Powder

[Dosing systems]

4invikta R

[Solenoid dosing pumps] 4 tekna EVO

[Solenoid dosing pumps]



### 4. Manual wash

**6** DETERGENT

4 prodose EPDM

4 prosink 1

4 prosink 2

6 SANITIZER

4 prodose Silicone

4 prosink 1

4 prosink 2



### 5. Drain Control

4TM Analogic [Analogue systems]

4TM Digital
[Digital systems]

### 6. Surface Cleaning

4 promix

4proklyn

4prowash

4profoam

### 1-2. glasswashers and hood type dishwashers


## peristaltic dosing pumps

SEKO dosing pumps comply with the provisions contained in the following international standards: 73/23CEE of 19/2/73 89/336CEE of 3/5/89 • EN60335-1 • ISO 9001 (version 2000)



### IP 65 protection degree and class 2 electrical insulation (no ground connection required)


Extra-strong and long life Santoprene and sekobril squeeze tubing, always equipped with inlet-outlet fittings for fast and safe connections



### **User friendly**

**Via trimmer settings** simple and fast parameters configuration

**Plugs for** protecting settings to avoid undesired tampering




### Easy installation Minimum maintenance

**Easy wall mounting** and removing thanks to the fixing brackets

**Plugs on** circuit board provide for a quick electrical connection

**Easy tubing replacements.** There's no need to start the pump



### **Detergent**

### **PA** Fixed speed peristaltic pump with analogic dosing adjustment by conductivity probe



**Power supply** 230 Vac 50-60 Hz (24 Vac 50-60 Hz upon request) **Power consumption** 3.5 W

PA 6 (Santoprene squeeze tubing)	0.1 bar	6 lt/h
PA 9 (Santoprene squeeze tubing)	0.1 bar	9 lt/h

### PR Peristaltic pump with analogic speed adjustment



**Power supply** 230 Vac 50-60 Hz (24 Vac 50-60 Hz upon request) **Power consumption** 3.5 W

PR 4 (Santoprene squeeze tubing)	0.1 bar	0.64 lt/h
PR 7 (Santoprene squeeze tubing)	0.1 bar	1.27 lt/h

### **PRT** Fixed speed peristaltic pump with analogic adjustment of dosing time



Models powered via single or double solenoid valves available. Two setting trimmers enable detergent Initial Charge and Make Up Charge.

**Power supply** 230 Vac 50-60 Hz (24 Vac 50-60 Hz upon request) • **Power consumption** 3.5 W **First Charge time** 18 to 180 sec. • **Top Up time** 2 to 15 sec.

PRT 6 (Santoprene squeeze tubing)	0.1 bar	6 lt/h
PRT 9 (Santoprene squeeze tubing)	0.1 bar	9 lt/h

### **Rinse Aid**

### PR Peristaltic pump with analogic speed adjustment



**Power supply** 230 Vac 50-60 Hz (24 Vac 50-60 Hz upon request) **Power consumption** 3.5 W

PR 1 (sekobril squeeze tubing) 3 bar 0.2...1 lt/h

### PM Fixed speed peristaltic pump with analogic adjustment of dosing time



A trimmer enable rinse aid dosing time.

Power supply 230 Vac 50-60 Hz (24 Vac 50-60 Hz upon request)

Power consumption 3.5 W • Dosing Time 1 to 25 sec.

PM 0.4 (sekobril squeeze tubing) 3 bar 0.4 lt/h
PM 1.5 (sekobril squeeze tubing) 3 bar 1.5 lt/h

### 2. hood type dishwashers

twindose

**TWINDOSE Series** offers automatic compact detergent and rinse-aid dispensers. Properly designed for every type of dishwashing machine, it reduces all manual operations. Thanks to Seko's long experience in peristaltic systems, installation and maintenance are very easy and require only a limited amount of time.



### Easy installation Minimum maintenance

Priming key for each product

Just run the rinse-aid and detergent supply line and connect the system to dishwashing machines solenoid valves

Easy wall mounting and removing thanks to the in built fixing brackets

Easy maintenance, no special tools required



### Safe and Reliable

All setting controls kept inside the box to avoid undesired tampering

**IP 65** protection degree and class 2 electrical insulation (no ground connection required)

End of product alarm input via level probe in the form of a reed contact

Santoprene and sekobril squeeze tubing, always equipped with inlet-outlet fittings for fast and safe connections



### Twindose 10

### **Analogue Systems**

Automatic compact detergent and rinse-aid dispenser.

Suitable for single solenoid valve dishwashing machines.

### Technical Features

DETERGENT DOSING	Speed control
RINSE-AID DOSING	Speed control
DETERGENT DELAY TIME	-
RINSE-AID DELAY TIME	
<b>DETERGENT PUMP</b> Flow rate	Santoprene squeeze tubing 0.7 4 lt/h
RINSE-AID PUMP Maximum pressure Flow rate	sekobril squeeze tubing 3 bar 0.2 1 lt/h
ALARMS	End of products buzzer signalling
POWER SUPPLY Via the solenoid valve	24/115/230 Vac



POWER CONSUMPTION	8 W
WEIGHT	1,2 Kg
DIMENSIONS (mm)	
W 195 x H 168 x D 110	
PACKING DIMENSIONS (mm)	

W 270 x H 270 x D 130 (9,477 cm<sup>3</sup>)

### Twindose 20

### **Analogue Systems**

Automatic compact detergent and rinse-aid dispenser.

Suitable for single solenoid valve dishwashing machines.

### Technical Features

DETERGENT DOSING	
First Charge	Timed control
Top Up	Speed control
RINSE-AID DOSING	Speed control
DETERGENT DELAY TIME (Tunnel machines only)	20 sec.
RINSE-AID DELAY TIME	-
DETERGENT PUMP	Santoprene squeeze tubing
Flow rate	1 6 lt/h
RINSE-AID PUMP	sekobril squeeze tubing
Maximum pressure	3 bar
Flow rate	0.2 1 lt/h
ALARMS	End of products buzzer signalling



POWER SUPPLY	
Via the solenoid valve	24/115/230 Vac
POWER CONSUMPTION	8 W
WEIGHT	1,2 Kg
DIMENSIONS (mm)	W 195 x H 168 x D 110
PACKING DIMENSIONS (mm)	
W 270 x H 270 x D 130 (9,477 cm <sup>3</sup> )	

### 2-3. hood type and conveyor dishwashers

dosing systems

### twindose 35 40 • Plus • LP

**SEKO** has come up with automatic dosing systems for industrial single tank and tunnel dishwashing machines, especially intended for "heavy duty" applications (in which the dosing unit works for more than 50 hours per week):

Rinse Aid

Twindose 35 and 35 LP Powder, Twindose 40,40 Plus and 40 LP Powder



**LL Version** (1 detergent pump and 1 rinse-aid pump)

**DL Version** (1 solenoid valve for the powder detergent dispenser and 1 rinse-aid pump)

**LLL version** (1 detergent pump, 1 rinse-aid pump, and 1 sanitizer pump)

**DLL Version** (1 solenoid valve for the powder detergent dispenser, 1 rinse-aid pump, and 1 sanitizer pump)

### Three type of dosing

Conductivity or time for the detergent pump

Speed or time for the rinse-aid pump

**Speed** for the sanitizer pump

### Simple to install and low in maintenance

**Simplicity**, from the plumbing to connecting the electricals:

- To the solenoid valves for the dishwashing machine or the washing pump
- To an external power supply, with signals coming from the dishwashing machine

**Easy to install**, thanks to the simple bracket for wall mounting

Maintenance is simple and no special tools are required

### Safety and reliability

### Internal microswitches and

**trimmers** (Version 35) for setting controlling parameters and selecting the dosing mode

**External digital settings** (Version 40 & 40 Plus) with settings protected by a password

Easy access to both the electrical connections and the pumps, due to **90°** panel opening

**External keys for priming** chemical products

Protection degree IP65 and class 2 electrical insulation (without ground connection)

### Level control with 3 inputs

**Santoprene** and **sekobril** squeeze tubes, always equipped with inlet-outlet fittings for fast and safe connections

Possibility of selecting conductivity measurement using a conductivity probe (Version 35 and 40) or inductive sensor (Version 40 Plus)

### Audible alarm

when set points are reached

Separate management of the first load

### Double conductivity display:

- In μS and SKU using a conductivity probe (Version 40)
- In mS and SKU using an inductive probe (Version 40 Plus)

**Roller support bearing** (standard for all versions) made with the *TRANSAXLE TECHNOLOGY* to increase motor life

### **5-pole power-boosted motor** (Version 40 and 40 Plus)

Electronic motor rpm control

**Delime mode:** This is used to decalcify dishwashing machine without disconnecting the Twindose

#### Relay alarm output

**Fault Diagnosis Function** 

### Statistics management (Version 40 and 40 Plus)

### Twindose 35/35 Powder Analogue Systems

This is a versatile, safe, dosing system that is controlled by a microprocessor. It is based on **SEKO**'s experience with dishwashing machine systems, and combines modern technology, easy installation, and user-friendly programming. Available in various versions for dosing liquids and powders it can be used with all types of dishwashing machines (single tank and tunnel).



### DETERGENT DOSINGConductivity or TimedRINSE-AID DOSINGSpeed or TimedSANITIZER DOSINGSpeed

Technical Features

SANITIZER DOSING

DETERGENT PUMP
Flow rate

RINSE-AID PUMP
Maximum pressure

Speed
Santoprene Squeeze tubing
0.9 ... 10.8 lt/h
Sekobril Squeeze tubing
3 bar

Flow rate 0.12 ... 1.5 lt/h

SANITIZER PUMP sekobril Squeeze tubing
Maximum pressure 3 bar
Flow rate 0.12 ... 1.5 lt/h

CONDUCTIVITY MEASURING SCALE

(using a conductivity probe) from 200 µS to 10 mS

**PACKING DIMENSIONS (mm)**W 400 x H 140 x D 240 (13,400 cm<sup>3</sup>)

Version DL • DLL



This dosing system is controlled by a microprocessor and has an LCD display. It is the jewel in the crown of **SEKO** dosing systems, and combines easy installation with a wide range of functions including management of statistics, which can be downloaded using an infrared system. **Twindose 40** and **40 Plus** are designed for use with all types of dishwashing machines (single tank and tunnel). Twindose 40 Plus is specifically designed for heavier duty applications, with the use of power-boosted motors and inductive technology for measuring conductivity. The range available includes a series of models that are able to suit all the client's needs.

### Technical Features

DETERGENT DOSING	Conductivity or Timed
RINSE-AID DOSING	Speed or Timed
SANITIZER DOSING	Speed
<b>DETERGENT PUMP</b> Flow rate	Santoprene Squeeze tubing 1.0 13.2 lt/h
RINSE-AID PUMP Maximum pressure Flow rate	<b>sekobril</b> Squeeze tubing 3 bar 0.19 2.4 lt/h
SANITIZER PUMP Maximum pressure Flow rate	<b>sekobril</b> Squeeze tubing 3 bar

CONDUCTIVITY MEASURING SCALE

(using a conductivity probe - Twindose 40) from 200  $\mu$ S to 10 mS (using an inductive probe - Twindose 40 Plus) from 1 to 50 mS



W 360 x H 220 x D 110

### Installation kit and Accessories for peristaltic dosing pumps and dosing systems

### **Installation Kit**

Peristaltic pumps



Conductivity probe

PΑ



mounting bracket

all models



PP injection connector

PA PR/PRT



Stainless Steel non return valve

PR/PM



Boiler non return valve adapter Ø 6-8 mm

PR/PM



Foot filter

all models



PVC Suction tubing

all models



PE Delivery Tubing

PR/PM

Twindose series



Conductivity probe

35/40 40Plus (inductive)



Wall mounting bracket

all models



Stainless Steel injection connector

all models (for LL and LLL 35, 40 and 40 Plus versions)



**PVC Suction tubing** 

all models



PE Delivery Tubing

all models



PVC delivery tube for Powder dispenser

35/40/40Plus (only for DL and DLL versions)



Foot filter

all models



Powder detergent injection connector

35/40/40Plus (only for DL and DLL versions)



PP sanitizer injection connector

35/40/40Plus (only for LL and LLL versions)



Stainless Steel non return valve

all models



Boiler non return valve adapter Ø 6-8 mm

all models



Plastic T connector

35/40/40Plus

### Accessories

istaltic pumps



system\*

all models



Flexible conduit holder\*\*

all models



Double wall mounting bracket

all models



Plastic T connector

PR/PM



Suction device without level probe

all models



device with level probe

PR



Stainless Steel injection connector

PA PR/PRT



Low profile injection connector

PA PR /PRT

\* With every type of dosing pump. Two end of product alarm input via level probe in the form of a reed contact signalled with the flashing of the LED. Supplementary Output alarm relay available. Power supply: 230 Vac (24 Vac upon request) \*\* Ø internal 10mm, Ø external 16mm upon request

Twindose Series



Plastic T connector

all models



Suction devic without level probe

all models



Suction device with level probe

all models



Powder detergent container

35/40/40Plus (only for DL and DLL versions)



Powder detergent dissolever

35/40/40Plus (only for DL and DLL versions)



PP injection connector

all models



Low profile injection connector

all models

### **1-2-3. glasswashers** and **dishwashers** type

### solenoid dosing pumps invikta

Specially designed for the detergent market with specific performance (flow rate and pressure). Its weight and small size make it a product that is especially easy to handle and install under any conditions.



Wall mounting:

- directly on the wall
- fixing bracket kit



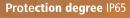




Standard power supply 100÷240 Vac (20÷90 Vac upon request)







Flow rate adjustment Manual from 0 to 100%

**Power supply** 



The outer PP plastic container has an IP65 protection level and protects the unit from water spray and can withstand aggressive environments



The pump has an input for the level probe





Manual regulation of the flow rate from 0 (pump stopped) to 100% of maximum flow



**Operating status LED:** 

- Flashes when the pump is operating
- Flashes slowly when the pump is stopped
- Flashes quickly when a level alarm is activated

### invikta D **Detergent Dosing**

### Technical Features

Maximum flow rate	5 lt/h
Maximum pressure	2 bar
Valves and seals	EPDM

### invikta R

Rinse Aid Dosing

### Technical Features

Maximum flow rate	2 lt/h
Maximum pressure	7 bar
Valves and seals	FPM

### **3. conveyor** dishwashers

solenoid dosing pumps
tekna EVO



### tekna EVOAKI

Analogue dosing pump with constant flow rate manually adjustable

constant dosage

### tekna EVOAPG

Analogue dosing pump with constant flow rate manually adjustable, with proportional flow rate according to an external analog (4+20 mA) or digital signal (water meter)





### tekna EVO TPG

Digital dosing pump with constant flow rate manually adjustable, with proportional flow rate according to an external analog (4-20 mA) or digital signal (water meter)

proportional dosage

Code	Pressure [bar]	Flow rate [It/h]	Fequency max [stroke./min]	Stroke capacity [cc/stroke]	Ø Connections IN / OUT [mm]	Consumption [W]
600	20	2.5	120	0,35	4 / 6 suc.	12.0
000	18	3	120	0,41	4 / 7 dis.	12,0
	12	4		0,42		
603	10	5	1/0	0,52	4/6	Consumption
003	8	6	160	0,63	4/0	12,2
	2	8		0,83		
800	12	7		0,36		
	10	10	320	0,52	4/6	22.0
800	5	15	320	0,78	4 / 0	23,9
	1	18		0,94		
803	5	20		1,11		
	4	25	300	1,39	8 / 12	22.2
003	2	40	300	2,22	0 / 12	22,2
	1	54		3		

- I Flow rate from 1 to 60 lt/h with an output pressure up to 20 Bar
- I Casing made of PP reinforced with glass fibre
- I IP 65 rated
- I PTFE diaphragm
- I Level control input
- I Priming valve
- I Complete standard installation kit composed by: foot filter and injection valve, PVC suction tube, PE delivery tube and fixing bracket

### Clever

Just 4 Models, just PVDF, all functions in one pump





### Compatible

PVDF pump head and ceramic ball valve as standard



### Reliable

Long life diaphragm tested to give 5 years working life



### Steady Dosing Performance

Stabilized Multi Power Supply 100÷240 Vac 50/60 Hz with reduced consumption



### Intuitive programming

A new concept of programming menu



### 4. manual wash

### prodose

### Fast, Easy Installation

No drill required, when replacing existing pumps, the hole patterns on the smart bracket match most existing models. Easy mounting and removing with the smart mounting bracket.

### Accurate Dosing

Each push yields the same volume output every time

### Adjustable Flow Rate

Internally adjustable to deliver 7.5, 15, 22 or 30 cc per push

### Complete Range

Models available for detergents, solvents and chlorine products

### Reliable

- Spring not in contact with liquid
- Inlet and outlet valve easily accessible for cleaning or replacing

### **Applications**

Kitchen, Janitorial and Commercial



### 4. manual wash

### dilution system prosink

The ProSink is a chemical dispensing system that automatically and consistently mixes the precise amount of detergent and sanitizer with water by turning a knob, conveniently filling large sinks with accurate product solutions.





- source
- No electric power or compressed air needed



- Backflow prevention system
- Protecting against cross-contamination of the water supply

- 1 Strong, long lasting and easy to clean rugged stainless steel enclosure
- I Smooth and ergonomic surface, with no sharp edges and customisable front cover
- I Connection direct to the water source, no electric power or compressed air needed
- I Space saving

### Quick and easy installation no special tools required

### For all proportioning applications, SEKO provides the following:

- I Ability to dose 2 different products in succession or simultaneously (2 products version)
- I Single or Double chemical use

- | 16 lt/min Flow rate
- 15 different mixing ratios can be easily chosen, making the dosing accurate and effective
- I Ball valve operation, no need to hold or lock a button
- I Ultra lean Tip

#### ProSink available accessories:

I Wire rack for chemical containers

### 5. drain

### TMSystems

The TM dosing systems, by a programmable clock controls the pump, for a dosage very easy and accurate.

- n IP65 protection degree and Low noise
- Easy to install, to use and to maintenance
- n Peristaltic pump build-in
- Digital or analogical clock programmer



### **TM** Analogic

### **Analogical** programmer

Is a metering system with timed operation and a peristaltic pump. The programmable analogical clock controls the pump and by the internal circuit is possible to set the dose time of peristaltic pump.

Power supply	230 Vac (115 Vac upon request)	
Consumption	5 W	
Dimesions	155 x 213 x 110 mm	
Flow Rate	0,4 lt/h	
Pressure	1,5 bar	

### TM Digital

### Digital programmer

Possibility to set 8 dosing periods for each day of the week. The programmer has a functionality to start the pump (manual mode) or to disconnect the pump from the clock signals.

Power supply	230 Vac (115 Vac upon request)
Consumption	5 W
Dimesions	155 x 213 x 110 mm
Flow Rate	0,4 lt/h
Pressure	1,5 bar



### 6. surface cleaning

### dilution system promix

SEKO's ProMix is an innotive system enabling fast and simple proportioning of multiple chemical applications. It's economical, reliable and user-friendly, allowing diluted chemicals to be dispensed into small and large containers.

### easy as...





snap the PROMIX onto the bracket



### Time is your most valuable asset.

With ProMix, a twenty minute install now takes as little as five minutes. No more...

- · Removing the screws
- · Removing the cover
- Misplacing the screws
- Searching for the screws
- · Realigning and replacing the cover
- Re-securing the screws you were able to find



15 colour coded dilution tips

### **ProMix** guarantees innovation and accurate design of all mechanical

- I Maximum versatility and minimum inventory thanks to the modular

For all cleaning applications, SEKO has provided the following:

- Single or multiple chemical use
- Flow rate at 4, 16 or 30 lt/min
- I Easy touch button and one hand lever
- A backflow preventing device to avoid chemical contamination to the water
- I Outlet Tube or Bucket Mount for remote actuation (16 and 30 lt/min systems only)
- Fill tube designed to minimize excess foam (4 It/min systems only)

#### ProMix available accessories:

- Drip Tray to avoid spillage



### **ENCLOSURE innovative solution**

- I **ProMix** system allows additional units to be easily added to an existing installation
- I Easy installation thank to the wall fixing bracket that avoid to open the **ProMix** front cover during the installation
- I The precise dilution of chemical and water can be achieved by changing the **Metering Tips**.

### Product range

Model	Activated	No. Products	Gap type	Flow rate
Promix B1F04	Button	1	F-Gap	4 It/min
Promix B1F16	Button	1	F-Gap	<b>16</b> lt/min
Promix B1F30	Button	1	F-Gap	<b>30</b> It/min
Promix L1F04	Lever	1	F-Gap	4 It/min
Promix B4F04	Button	4	F-Gap	4 It/min
Promix B4F16	Button	4	F-Gap	<b>16</b> lt/min
Promix L4F04	Lever	4	F-Gap	4 It/min

### 6. surface cleaning

spraying & foaming system

### proklyn/prowash/profoam

These units are designed for cleaning and/or disinfecting floors and surfaces in the food industry:



### **Features**

- I Easily removable non return valve and polypropylene Venturi system
- I Connection direct to the water line
- I Low sensitivity to water pressure variations
- I Installation via 3 mounting screws
- I Antipollution valve
- I Nickel plated brass ball valve
- I Smooth and ergonomic surface, with profiled front cover
- I Strong structure, protected against "water hammer" effect
- I High chemical resistance
- I Gun with adjustable spray nozzle, completely covered with food grade rubber brass body (only for **proklyn** and **prowash** systems)
- I 15 coloured coded dilution tips
- I Food grade quality discharge tube
- I 60 cm or telescopic (1 up to 2 m) gun

### **Advantages**

- I Easy installation, use and maintenance
- I Versatility, safe handling, heavy duty capability. Fastest connection gun with anti shock protection
- I Constant flow rate despite of pressure variations
- I Easily adaptable to change from a 1 product unit into 2 products system
- I Allows to easily choose 15 different mixing ratios, making the dosing accurate and efficient
- I No electric power
- I Works even with low water pressure
- I Prevents the wastage of water and cleaning products, thereby contributing towards environmental protection and cost control
- 1 The 2 product units: a single appliance optimises working time and allows different products such as disinfectants and detergents to be used in succession
- I No oxidation issues

### **Products** Range

### proklyn

#### Available models:

proklyn "1 product" for clean/rinse operations

proklyn "2 products"

for clean/rinse/sanitize operations





### Technical Features

### **WORKING TEMPERATURE**

60° C max.

#### **WORKING PRESSION**

0,5 up to 5 bar

### METERING TIPS FOR DILUTION RATIOS

from 211:1 up to 11:1 (from 0,50% up to 10,90%)

### **DIMENSIONS WITHOUT TUBES**

380 mm **LENGHT** WIDTH 270 mm DEPTH 70 mm

WEIGHT

SPRAYING STATION ONLY 1,5 kg

### prowash

#### Available models:

prowash "1 product" for clean/rinse operations

prowash "2 products"

for clean/rinse/sanitize operations



### Technical Features

### WORKING TEMPERATURE

60° C max.

#### **WORKING PRESSION**

0,5 up to 5 bar

### METERING TIPS FOR DILUTION RATIOS

from 211:1 up to 11:1 (from 0,50% up to 10,90%)

### **DIMENSIONS WITHOUT TUBES**

LENGHT 380 mm WIDTH 260 mm DEPTH 90 mm

SPRAYING STATION ONLY

3,3 kg

### profoam

Foam units generate foam to clean and/or disinfect surfaces



### Advantages

- n Optimal working time for the foam on the surfaces
- n Lower water consumption

### Features

- n Fits directly onto the low-pressure water and compressed-air circuits
- n The PVC version comes with a built-in hose prop, the stainless steel version comes with a separate hose prop
- n This system can also be trolleymounted, with an air compressor available as an option
- n A water and air pressure manometer is included

### **Accessories** (Gun, Disconnettor and Reels)

# GUN standard for proklyp and prowas

### **Features**

- I Brass body, completely covered with food grade rubber
- I High flow nickel plated nozzle, stainless steel spring and pin
- I Reinforced lever trigger
- I Adjustable spray
- I Quick coupling system
- I Up to 80°C working temperature and 25 bar working pressure

### **Advantages**

- I Heavy duty
- I Fastest connection
- I Easy to connect
- I Rugged, versatile, safe handling, anti shock protection, heavy duty



# SCONNECTOR

- I Prevents any possible water pollution through chemical backflow
- I Easily accessible **BA triple check valve**, 3 connecting and testing points
- I Approved by **DVGW** (Deutsche Vereinigung des Gas- und Wasserfaches e.V. German Normative Bureau)
- I Conforms to EN 1717 norm



# STAINLESS TEEL REELS

The stainless steel reel allows users to stow the hoses away effortlessly and quickly.


### **Features**


- I Entirely built in stainless steel (AISI 304)
- I Can be mounted onto horizontal or vertical surfaces
- I Automatic winding

### Advantages

- I Rugged and long lasting
- I Versatile and space saving

**Dimension**: H=50 cm L=26 cm D=60 cm **Hose length:** 20 m • **Weight:** 30 Kg







SEKO Asia Pacific **SINGAPORE** • SEKO China **CHINA** • SEKO do Brasil **BRAZIL** • SEKO Dosing Systems **USA** • SEKO Deutschland **GERMANY** • SEKO France **FRANCE** • SEKO Iberica **SPAIN** SEKO Italia **ITALY** • OOO SEKO **RUSSIA** • SEKO Northern Europe **DENMARK** • SEKO SIETA **ROMANIA** • SEKO Southern Africa **SOUTH AFRICA** • SEKO UK **UNITED KINGDOM** 

www.seko.com